

# Due to Covid-19 health advice the on campus uniform shop will remain closed until further notice.

# **Shop Online Anytime**

Hawkesbury High School uniforms are available from the School Locker website. Your order will be home delivered for your convenience.

Scan the SHOP ONLINE qr code to view the Hawkesbury High School uniform range online at **theschoollocker.com.au/schools/hawkesbury-high-school** 

The website also stocks a great range of other items for school including stationery, technology, footwear, musical instruments and sports equipment.

Online payment options include Visa, Mastercard, PayPal and LatitudePay.

## **Size Guarantee**

A uniform size guide has been included on the website to help you with your size selection.

We understand that children are constantly growing. If any of the uniform items you purchase do not fit properly, we will gladly exchange them for identical items in the correct size.

Exchanges can be made up to 60 days after purchase. Items must be returned in the original packaging, and be unworn (except for trying on), unwashed, unaltered, and with tags and labels intact. Exchanges are subject to stock availability and proof of purchase is required.

### **Need Assistance?**

If you need assistance with your uniform purchase or to make an exchange, please contact the uniform shop via email.

HawkesburyHS@theschoollocker.com.au

## **Student Advantage Membership**

Be sure to set up your free Student Advantage Membership. Login each time you shop online to access special pricing and ensure your school earns revenue from all your purchases.

When you're ready to set up your online account and Student Advantage Membership go to **theschoollocker.com.au/ customer/account** 



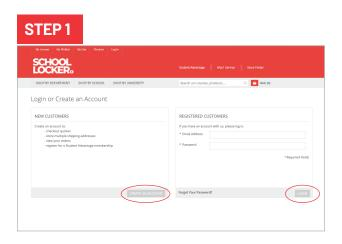




# **GET THE STUDENT ADVANTAGE**

Follow these simple steps to access the School Locker's Student Advantage Program. To learn more scan the QR code below and watch our explainer video.

#### THESCHOOLLOCKER.COM.AU/CUSTOMER/ACCOUNT

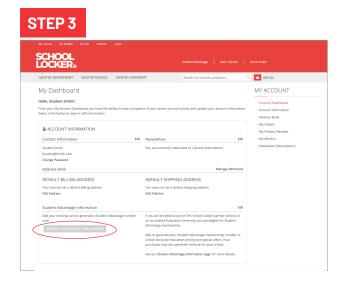


#### Are you a new customer?

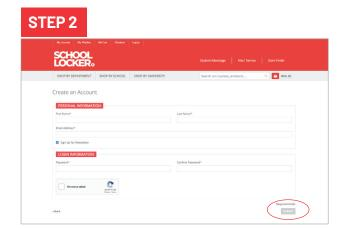
Click CREATE AN ACCOUNT and go to Step 2.

# Do you have an account but need to set up your Student Advantage Membership?

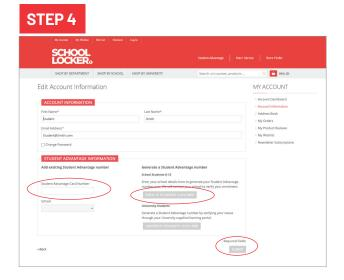
Login to your account using the REGISTERED CUSTOMERS form. Refer to Step 3 instructions.



Click on the STUDENT ADVANTAGE CARD NUMBER button. You will be re-directed to the EDIT ACCOUNT INFORMATION page.



Complete the CREATE AN ACCOUNT form.
You will be re-directed to the MY DASHBOARD page.



If you DON'T have a Student Advantage Number, click on the FOR K-12 STUDENTS CLICK HERE button. A pop-up window will appear. Complete your details including parent/guardian name, email address, student name, school and year level. Click SUBMIT. This will immediately assign your Student Advantage number to your account. Click SAVE and you will see Student Advantage pricing each time you login.



